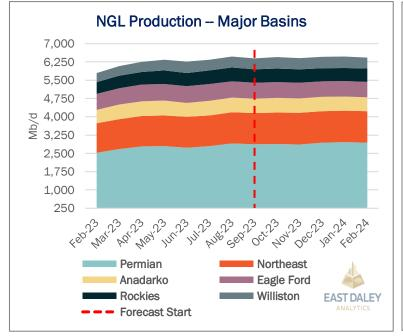


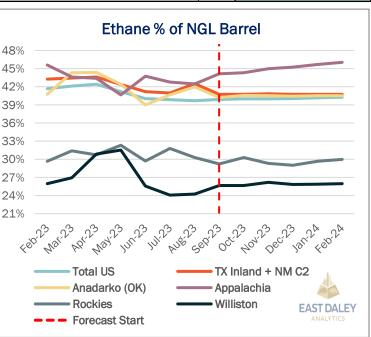
Report Published: November 3, 2023

NGL PLANT PRODUCTION +2% (104 MB/D) M-O-M:

- EIA NGL production for August came in line with our forecast at 6,549 Mb/d, a 104 Mb/d (2%) increase M-o-M and an addition of 488 Mb/d (+8%) Y-o-Y.
- Ethane recovery came in-line with our expectations. Recovery in the Bakken continues to surprise with lower frac spreads and might be crowed out by higher recovery in the Permian. The outage that occurred in September at PHP is now resolved, but maintenance is still occurring at El Paso, still leading to lower Waha prices and more C2 recovery.
- Monthly propane exports hit about 1,470 Mb/d in August, a 5% decrease M-o-M. Weekly propane, however, shows exports recovered in October to 1,753 Mb/d, a 13% increase from August. Ethane exports increased 6% M-o-M from July (477 Mb/d) to August (508 Mb/d).
- Weekly Propane/Propylene stocks continue to set new 5-year highs. However, days of supply for propane/propylene have gone below the 5-year average (when including exports).
- Interested in tracking basin and sub-basin NGL production, ethane rejection, and fractionator utilization? EDA's NGL Network Model and Purity Product Forecast will help you dig deeper than EIA data and connect the dots between NGL supply and demand.

NGL Plant Production (Mb/d)		TX Inland + New Mexico	Rockies	ND, SD, MN, and WI	OK, KS, and MO	Appalachia No. 1	Total US	Total EIA vs EDA (%)
	Basin Proxy:	Permian+EF	DJ	Williston	Anadarko	Northeast		
Ethane	East Daley Estimate EIA Reported	1,548 1,551	176 174	108 109	227 235	317 310	2,616 2,598	-1%
Propane	East Daley Estimate EIA Reported	1,083 1,083	197 195	178 173	175 167	235 239	2,059 2,044	-1%
N Butane	East Daley Estimate EIA Reported	396 401	78 81	77 74	60 55	72 74	633 649	3%
Isobutane	East Daley Estimate EIA Reported	173 173	35 35	24 23	29 31	31 32	458 439	-4%
Natural Gasoline	East Daley Estimate EIA Reported	410 440	80 90	71 71	64 72	71 75	772 819	6%
Total NGLs	East Daley Estimate EIA Reported	3,609 3,648	566 575	457 450	556 560	725 730	6,538 6,549	0%





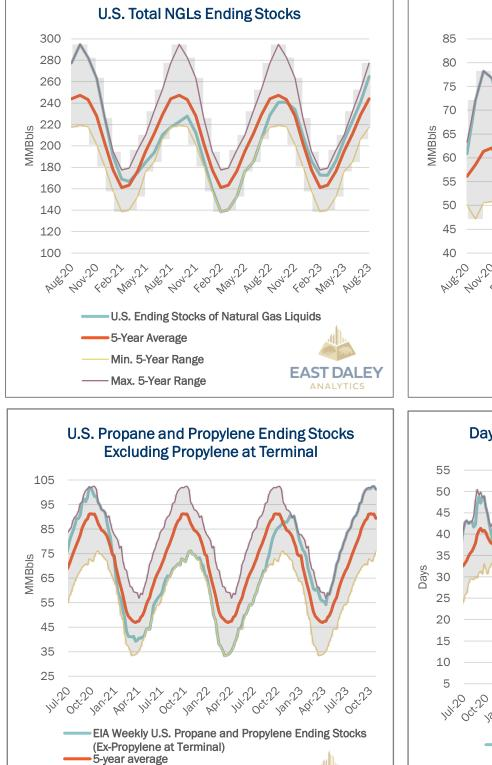
Source: East Daley Analytics' Purity Product Forecast, EIA

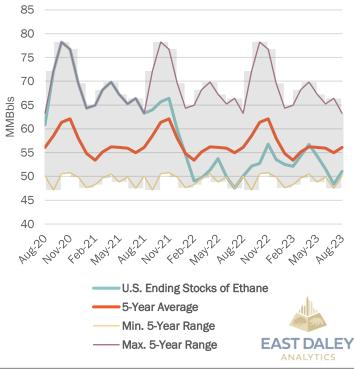
5660 Greenwood Plaza Blvd, Suite 116 Greenwood Village, C0 80111 | 303-499-5940 | insight@eastdaley.com



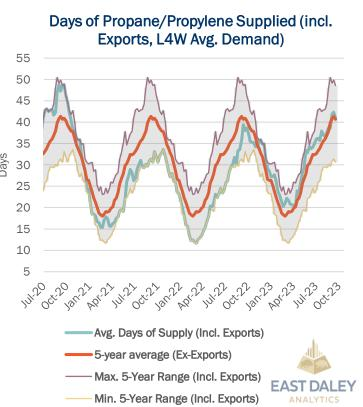
Report Published: November 3, 2023

INVENTORIES





U.S. Ethane Ending Stocks



Source: East Daley Analytics, EIA

Max. 5-Year Range

Min. 5-Year Range

5660 Greenwood Plaza Blvd, Suite 116 Greenwood Village, CO 80111 | 303-499-5940 | insight@eastdaley.com

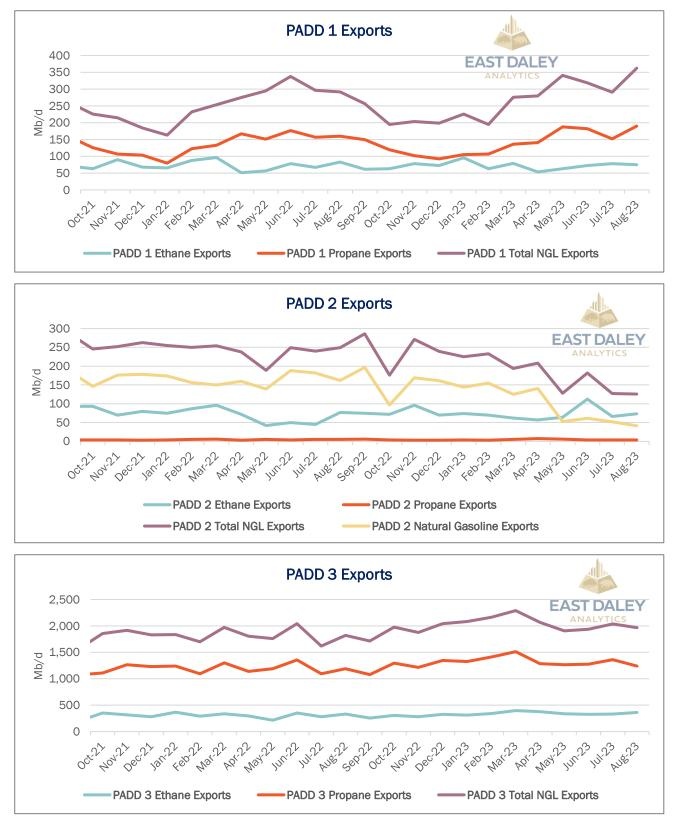
EAST DALEY

ANALYTICS



Report Published: November 3, 2023

NGL EXPORTS



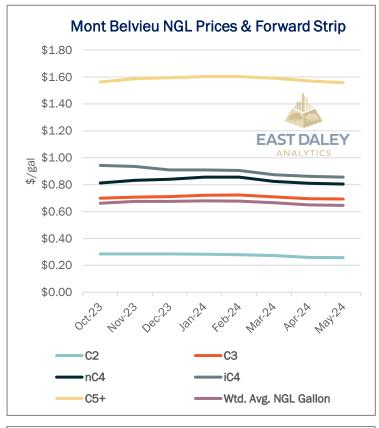
Source: East Daley Analytics, EIA

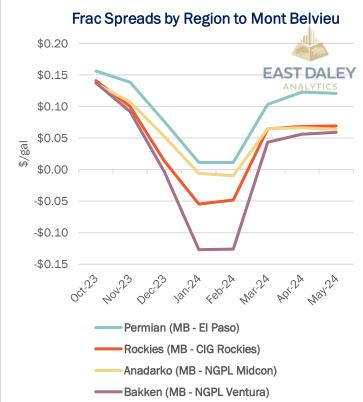
5660 Greenwood Plaza Blvd, Suite 116 Greenwood Village, CO 80111 | 303-499-5940 | insight@eastdaley.com

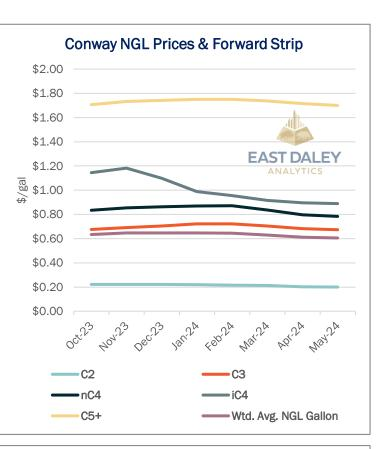


Report Published: November 3, 2023

FORWARD CURVES & SPREADS









Source: East Daley Analytics, EIA

5660 Greenwood Plaza Blvd, Suite 116 Greenwood Village, CO 80111 | 303-499-5940 | insight@eastdaley.com



EAST DALEY ANALYTICS (THE "COMPANY") IS NOT AN INVESTMENT ADVISOR. THE COMPANY DOES NOT PROVIDE INVESTMENT, FINANCIAL, TAX, OR OTHER ADVICE, NOR DOES THE COMPANY OPERATE AS A BROKER-DEALER. THE COMPANY DOES NOT RECOMMEND THE PURCHASE OR SALE OF ANY PARTICULAR SECURITIES.

TERMS OF USE: THIS REPORT IS INTENDED SOLELY FOR THE INFORMATION AND USE OF CLIENTS OF EAST DALEY ANALYTICS ADVISORS AND IS NOT INTENDED TO BE AND SHOULD NOT BE USED BY OR DISCLOSED IN ANY MANNER TO ANYONE OTHER THAN THE SPECIFIED PARTIES. DISCLOSURE OR REDISTRIBUTION OF DATA, INFORMATION OR REPORTS PROVIDED BY EAST DALEY ANALYTICS ADVISORS, IN WHOLE OR IN PART, TO ANY PERSON OR ENTITY OTHER THAN AN AFFILIATE SPECIFICALLY DESIGNATED AS A PERMITTED USER IN THE AGREEMENT IS STRICTLY PROHIBITED WITHOUT THE EXPRESSED WRITTEN CONSENT OF EAST DALEY ANALYTICS ADVISORS.

DISCLAIMER: THIS REPORT IS FURNISHED ON AN "AS IS" BASIS. EAST DALEY ANALYTICS ADVISORS DOES NOT WARRANT THE ACCURACY OR CORRECTNESS OF THE REPORT OR THE INFORMATION CONTAINED THEREIN. EAST DALEY ANALYTICS ADVISORS MAKES NO WARRANTY, EXPRESS OR IMPLIED, AS TO THE USE OF ANY INFORMATION CONTAINED IN THIS REPORT IN CONNECTION WITH THE RATING OF COMMODITIES, EQUITIES, FUTURES, OPTIONS OR ANY OTHER USE. EAST DALEY ANALYTICS ADVISORS MAKES NO EXPRESS OR IMPLIED WARRANTIES AND EXPRESSLY DISCLAIMS ALL WARRANTIES, INCLUDING BUT NOT LIMITED TO, MERCHANTABILITY AND FITNESS FOR A PARTICULAR PURPOSE.

THIS REPORT AND THE INFORMATION AND ANALYSIS INCLUDED HEREIN DO NOT CONSTITUTE INVESTMENT ADVICE OR A RECOMMENDATION TO ENTER INTO ANY SECURITIES TRANSACTION. EACH CUSTOMER MUST MAKE ITS OWN DETERMINATION AS TO WHETHER AN INVESTMENT IS APPROPRIATE FOR THAT CUSTOMER BASED UPON ITS OWN INVESTMENT OBJECTIVES, RISK TOLERANCE, FINANCIAL SITUATION AND OTHER INDIVIDUAL FACTS AND CIRCUMSTANCES. EAST DALEY ANALYTICS IS NOT RECOMMENDING OR ENDORSING ANY SPECIFIC SECURITY OR INVESTMENT STRATEGY. EACH CUSTOMER SHOULD CONDUCT RESEARCH AND PERFORM A THOROUGH INVESTIGATION AS TO THE CHARACTERISTICS OF ANY SECURITIES THAT IT INTENDS TO PURCHASE.

RELEASE AND LIMITATION OF LIABILITY: IN NO EVENT SHALL EAST DALEY ANALYTICS ADVISORS BE LIABLE FOR ANY DIRECT, INDIRECT, SPECIAL, INCIDENTAL, OR CONSEQUENTIAL DAMAGES (INCLUDING LOSS OF PROFIT) ARISING OUT OF OR RELATED TO THE ACCURACY OR CORRECTNESS OF THIS REPORT OR THE INFORMATION CONTAINED THEREIN, EITHER BASED ON WARRANTY, CONTRACT, TORT OR ANY OTHER LEGAL THEORY.